

Indian Pharmaceutical Market Quarterly Insights – Q2 2023(Apr-Jun)

Report Release Date: Sept 2023

Dataset: TSA June 2023

Market reflected growth of 9% in Q2 2023



- Overall IPM market size: ₹205K Cr. (MAT Jun); ₹51K Cr (Q2 Jun 2023)
- Growth in Sales Value Previous Period Growth (PPG): 11% (MAT); 9% (Q2 2023)
- Chronic TAs growth of 10% (Q2 2023) outperformed Acute TAs growth of 8% (Q2 2023)



- Amongst Chronic TAs, Cardiac registered growth of 10% (PPG) and led in terms of absolute incremental value, followed by Chronic Respiratory 14% (PPG) and Neuro / CNS
- 9% (PPG).
- · Antineoplast, Pain, Uro, Hormones also registered double digit growth



- Anti-infectives led the growth for Acute TAs with a growth of 11% (PPG) followed by Pain Acute growth of 10% (PPG)
- Gastro, Respiratory Acute, VMN and Derma also grew in single digits

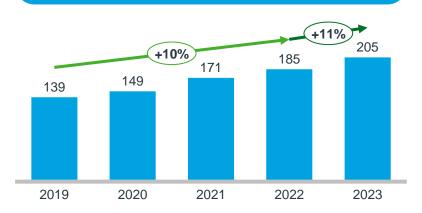


- Relative performance: Indian Pharma Cos grew faster at 9% (PPG) compared to MNCs which grew at 6% (PPG) for Q2 2023
- Intas, Mankind, Cipla & Macleods reflected good growths among Top Indian Pharma Co's while Abbott, GSK, Astrazeneca reflected good growths among Top MNC Pharma Co's



• Number of **new launches** have increased by **32%** in 2023 as compared to 2022

MAT Progress, Val ₹ '000 Cr.



QTR Progress, Val ₹ '000 Cr.





Acute market grew at 8% majorly due to growth from AI, Pain & Resp therapies



禁

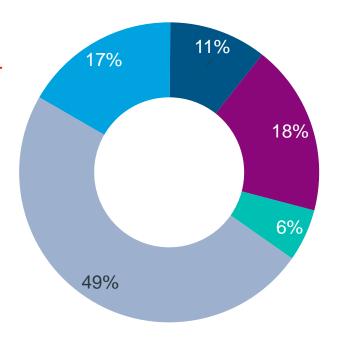
Anti-Infectives

- Previous period growth: Value: 11%; Unit: -1%
 Sequential quarter growth: Value: -11%; Unit: -11%
- Cephalosporins, which contributes ~44% of total AI therapy, grew by -11% (PPG) growth. Macrolides and Carbapenems grew at 20% (PPG) and 16% (PPG) respectively.
- Azithromycin contributing to ~61% of Macrolides grew at 15% (PPG)
- Ampicillin/Amoxycillin market grew at 6% (PPG)
- Carbapenems showed growth of 20% (PPG) majorly due to Meropenem 19% (PPG) and Faropenem 26% (PPG)

EN

Respiratory (Acute)

- Previous period growth: Value: 8%; Unit: -2%
 Sequential quarter growth: Value: -37%; Unit: -35%
- Cough preparations contributing ~50% of total therapy sales have shown growth of 14% PPG. Levosalbutamol & comb market grew at 13% PPG
- Cold Preparations degrew at -3% (PPG) majorly due to Cold Prep Liq market which degrew at -9% PPG
- Antihistamines, systemic reflected growth of **3%** (PPG)



Respi

GI



Pain

- Previous period growth: Value: 10%; Unit: 1%
 Sequential quarter growth: Value: 5%; Unit: -1%
- Antirheumatic, Nonsteroidal market which contributes to 44% of Pain market reflected growth of 8% (PPG)
- Anti-Pyretics amongst largest categories grew at 13% (PPG), while muscle relaxants amongst smaller ones grew of 9% (PPG)
- Paracetamol Oral Solids have shown double digit growth of 34% (PPG) whereas Para Liquids have shown degrowth of -3% (PPG)

Gastro - Intestinal

- Previous period growth: Value: 5%; Unit: -4%
 Sequential quarter growth: Value: 12%; Unit: 13%
- Antipeptic ulcerants and Laxatives both grew at 7% (PPG)
- Pantoprazole+Domperidone and Rabeprazole+Domperidone continue to grow at 6% (PPG) each



Chronic therapies also displayed growth of 10% (PPG)



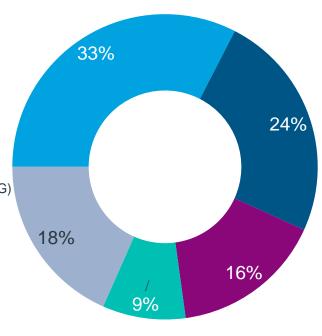
8

Cardiac

- Previous period growth: Value: 10%; Unit: 2% Sequential quarter growth: Value: 3%; Unit: 3%
- Statins grew at 11% (PPG) & Hypotensives grew at 12% (PPG).
 They together contribute ~39% of TA sales
- Other Cardiac therapies viz. Hypotensive Diuretics, Betablockers ARB have registered single digit growth
- Anticoagulants grew by 13% (PPG) majorly due to Ticagrelor and Apixaban both growing at 27% & 31% respectively (PPG).
- Enoxaparin which contributes to 28% reflected growth of 15% (PPG)

Respiratory (Chronic)

- Previous period growth: Value: 14% and Unit. 9%
 Sequential guarter growth: Value: -20% and Unit: -34%
- The inhalation prep market continued to show good growth of 16% pulling up the overall Chronic Resp market growth
- · Montelukast and comb market grew at 12% (PPG)
- Bilastine+Montelukast showed exceptional growth of 34% (PPG)



CF₀

Anti-Diabetes

- Previous period growth: Value: 7%; Unit: 2%
 Sequential quarter growth: Value: 6% Unit: 5%
- Glimepiride + Metformin (Traditional Oral Anti-Diabetes) has shown single digit growth of 7% (PPG)
- Glimipiride+Metformin+Voglibose has reflected growth of 8% (PPG)
- Both Vildagliptin and Vildagliptin & comb degrew at -20% & -5% (PPG) respectively
- Insulin market showed single digit growth of 4% (PPG)

Neuro / CNS

- Previous period growth: Value: 9%; Unit: -1%
 Sequential quarter growth: Value: 5% Unit 4%
- Anti-Depressant and Anti-Epileptics, which together constitute
 51% of the TA, grew at 9% & 8% (PPG) respectively
- Gabapentin + Nortriptylin within Antiepileptics has shown high growth of 16% (PPG) and Brivaracetam showed fastest rate of growth of 50% (PPG)

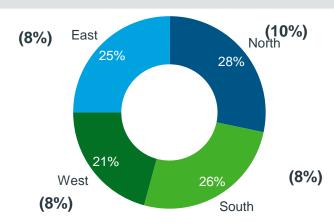




North and South zones continue to be highest contributing zones. Extra Urban market & Metros grew at 8% & 10% respectively. Class 1 market showed 9% growth



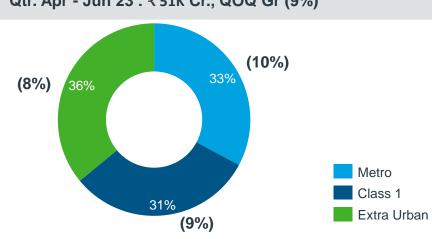
Qtr. Apr - Jun 23: ₹ 51K Cr., QOQ Gr (9%)



- North & South are leading zones by contribution; North growing at 10% PPG and South at 8% PPG with most incremental coming from Delhi, Uttar Pradesh, Telangana, Karnataka, Punjab and Tamil Nadu.
- East zone's growth of 8% was driven by Assam, Jharkhand, West Bengal and Chattisgarh, Whereas Bihar & Orissa grew at 7% (PPG)
- West zone showed growth of 8% due to Maharashtra, & Madhya Pradesh regions growing in double digit. However, Gujarat & Mumbai grew in single digit
- Amongst the top 15 regions, **Uttar Pradesh** (7% PPG), **Maharashtra** (10% PPG), West Bengal (10% PPG), Karnataka (9% PPG), Delhi (19% PPG)., Telangana (16% PPG), Madhya Pradesh (10% PPG), Gujarat (9% PPG) were the top growing regions.

Town Class Analysis

Qtr. Apr - Jun 23 : ₹ 51K Cr., QOQ Gr (9%)



- Extra Urban reflected growth of 8% PPG
- Metros and Class 1 both grew at 10% PPG and 9% PPG respectively
- Metros indicated higher growths primarily led by Delhi (19% PPG), Hyderabad (16% PPG), Bangalore (15% PPG), Pune (17% PPG), Ahmedabad (14% PPG), Agra (23% PPG) and Nagur (14% PPG)





Thank You

To learn more about Market drivers, current and emerging trends, current growth patterns, and market challenges contact us here